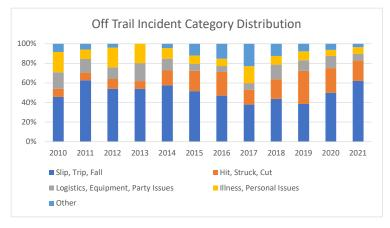
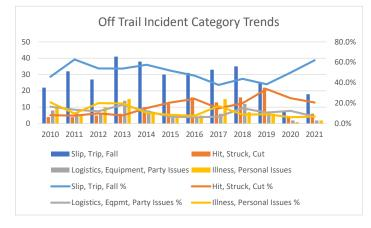
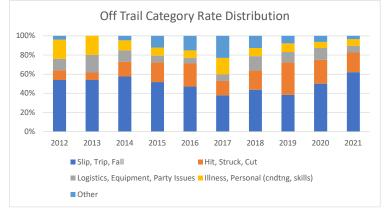
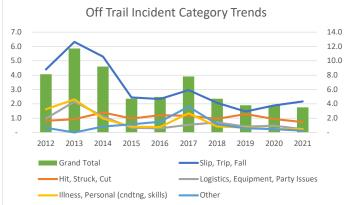
	2010	2011	2012	2013	2014	2015	2016	2017	2018	2019	2020	2021	Grand Total
Slip, Trip, Fall	22	32	27	41	38	30	31	33	35	25	8	18	340
Hit, Struck, Cut	4	4	5	6	10	12	16	13	16	22	4	6	118
Logistics, Equipment, Party Issues	8	7	6	14	8	4	4	6	12	7	2	2	80
Illness, Personal Issues	10	5	10	15	7	5	5	15	7	6	1	2	88
Other	4	3	2	0	3	7	10	20	10	5	1	1	66
Grand Total	48	51	50	76	66	58	66	87	80	65	16	29	692
Slip, Trip, Fall %	45.8%	62.7%	54.0%	53.9%	57.6%	51.7%	47.0%	37.9%	43.8%	38.5%	50.0%	62.1%	49.1%
Hit, Struck, Cut %	8.3%	7.8%	10.0%	7.9%	15.2%	20.7%	24.2%	14.9%	20.0%	33.8%	25.0%	20.7%	17.1%
Logistics, Eqpmt, Party Issues %	16.7%	13.7%	12.0%	18.4%	12.1%	6.9%	6.1%	6.9%	15.0%	10.8%	12.5%	6.9%	11.6%
Illness, Personal Issues %	20.8%	9.8%	20.0%	19.7%	10.6%	8.6%	7.6%	17.2%	8.8%	9.2%	6.3%	6.9%	12.7%





	2012	2013	2014	2015	2016	2017	2018	2019	2020	2021	Grand Total
		2015	2024	2015	2010	2017	2010	2015	2020	2021	
Slip, Trip, Fall	4.4	6.3	5.3	2.4	2.3	3.0	2.1	1.5	1.9	2.2	3.4
Hit, Struck, Cut	0.8	0.9	1.4	1.0	1.2	1.2	0.9	1.3	0.9	0.7	1.2
Logistics, Equipment, Party Issues	1.0	2.2	1.1	0.3	0.3	0.5	0.7	0.4	0.5	0.2	0.8
Illness, Personal (cndtng, skills)	1.6	2.3	1.0	0.4	0.4	1.3	0.4	0.4	0.2	0.2	0.9
Other	0.3	-	0.4	0.6	0.8	1.8	0.6	0.3	0.2	0.1	0.7
Grand Total	8.1	11.7	9.2	4.7	5.0	7.8	4.7	3.8	3.8	3.5	6.8





Number if Incidents by SEVERITY for Off Trail Activities	(Canyoning, Climbing, Navigation, Scrambling)								Through 4Q 2020						
	2010	2011	2012	2013	2014	2015	2016	2017	2018	2019	2020	2021	Grand Total		
CMS (Critical, Major, Significant)	10	10	13	17	20	17	15	16	12	10	3	6	149		
Minor	37	36	36	57	45	34	35	43	43	32	5	13	416		
Near Miss, Safe Concern	1	1	0	0	0	2	12	24	21	20	7	10	98		
Assistance Given	0	4	1	2	1	5	4	3	1	2	0	0	23		
Information, Other	0	0	0	0	0	0	0	1	3	1	1	0	6		
Total	48	51	50	76	66	58	66	87	80	65	16	29	692		
CMS %	20.8%	19.6%	26.0%	22.4%	30.3%	29.3%	22.7%	18.4%	15.0%	15.4%	18.8%	20.7%	21.5%		
Minor %	77.1%	70.6%	72.0%	75.0%	68.2%	58.6%	53.0%	49.4%	53.8%	49.2%	31.3%	44.8%	60.1%		
Near Miss, Safe Concern %	2.1%	2.0%	0.0%	0.0%	0.0%	3.4%	18.2%	27.6%	26.3%	30.8%	43.8%	34.5%	14.2%		

2.6%

0.0%

1.5%

0.0%

8.6%

0.0%

6.1%

0.0%

3.4%

1.1%

1.3%

3.8%

3.1%

1.5%

0.0%

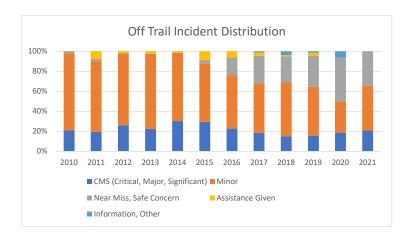
6.3%

2.0%

0.0%

7.8%

0.0%



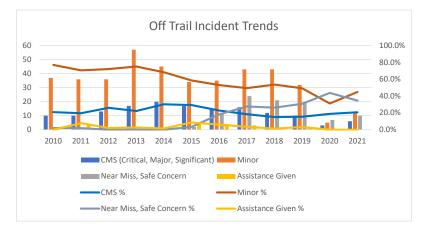
0.0%

0.0%

Assistance Given %

Total

Information, Other %



0.0%

0.0%

3.3%

0.9%

											Grand
	2012	2013	2014	2015	2016	2017	2018	2019	2020	2021	Total
CMS (Critical, Major, Significant)	2.1	2.6	2.8	1.4	1.1	1.4	0.7	0.6	0.7	0.7	1.5
Minor	5.9	8.8	6.3	2.8	2.6	3.9	2.5	1.9	1.2	1.6	4.1
Near Miss, Safe Concern	-	-	-	0.2	0.9	2.2	1.2	1.2	1.7	1.2	1.0
Assistance Given	0.2	0.3	0.1	0.4	0.3	0.3	0.1	0.1	-	-	0.2
Information, Other	-	-	-	-	-	0.1	0.2	0.1	0.2	-	0.1
Total	8.1	11.7	9.2	4.7	5.0	7.8	4.7	3.8	3.8	3.5	6.8

